

Tongtai

Headquarters

Tongtai Machine & Tool Co., Ltd.

No.3, Luke 3rd Rd., Luz	hu Dist., Kaohsiung City 8	2151, Taiwan
TEL:886-7-9761588	FAX:886-7-9761589	
www.tongtai.com.tw		
Taoyuan Branch	TEL : 886-3-4551399	FAX: 886-3-4559730
Taichung Branch	TEL : 886-4-23589600	FAX : 886-4-23589993
Japan Branch	TEL: 81-4-71438355	FAX : 81-4-71438360
Europe Branch	TEL: 31-161-454639	FAX : 31-161-454768
Romania Branch	TEL: 40-264-415273	FAX: 40-264-403983
Malaysia Branch	TEL: 603-78597113	FAX : 603-78597115
Vietnam Branch	TEL: 84-4-62766090	
Thailand Branch	TEL: 66-2-7443440	FAX : 66-2-3986518
Indonesia Office	TEL: 62-21-45850875	FAX: 62-21-45850876
Affiliatoo		

Honor Seiki Co., Ltd. TEL: 886-7-9759888 FAX: 886-7-9759999 www.honorseiki.com.tw www.apeccnc.com

Asia Pacific Elite Corp. TEL: 886-4-23589313 TEL: 886-6-3841155 FAX:886-4-23588913 FAX:886-6-3841177 www.quicktech.com.tw

Quick-Tech Machinery Co., Ltd PCI-SCEMM - rue Copernic ANGER Machining GmbH TEL: 33-4-77426161 FAX: 33-4-77426023 www.pci.fr

China Operation Center

TEL: 86-512-63430168

FAX: 86-512-63431622

Wuhan Branch

Chongqing Branch

Guandong Branch

Tianjin Branch

Shanghai Office

Shenyang Office

E-mail : sales@tong-yu.com.cn

Shuzhou Tong-yu Machine & Tool Co., Ltd.

Suzhou City, Jiangsu Province, China

No.555 Huahong Rd., Economic Development Zone of Wujiang,

TEL: 86-27-59409109

TEL: 86-23-67865925

TEL: 86-22-24417640

TEL: 86-21-24208138

TEL: 43-7229-71041-0

TEL: 86-755-27222119 FAX: 86-755-27222115

TEL: 86-24-24142968 FAX: 86-24-24115782

FAX: 43-7229-71041-199 www.anger-machining.com

FAX: 86-27-59409110

FAX: 86-23-67867717

FAX: 86-22-24416738

FAX: 86-21-34073262



Vertical Machining Center for High Speed Contouring

VC-608/610/711

Main	Sno	cifica	ations
IVIAILI	SUE	UIIILa	1110115

	12,000 rpm Direct-drive spindle (standard)
	15,000 rpm Direct-drive spindle (optional)
Spindle	20,000 rpm Built-in spindle (optional)
	Rapid traverse 24 m/min
	X/Y/Z axis stroke
	VC-608 850/610/530 mm
	VC-610 1,050/610/530 mm
	VC-711 1,100/710/710 mm
Three axes	45 mm high rigidity roller guideways
	X/Y axis Ø40 mm
1 19 1 1 1 1 1 1 1 1 1 1 1 1 1 1 1 1 1	Z axis Ø45 mm (VC-608/610) / Ø50 mm (VC-711)
	High precision ballscrews with the pitch 10 mm on Z axis
ATC	Tool capacity 24 pc (optional : 30 pc)

CONTENT

03 High accura 04 Machining examples

- 05 Basic structure
- 07 Operation
- 08 High resolution control
- 09 Spindle output and torque chart · Machine dimensions
- 10 Specification · Standard/Optional accessories

High rigidity structure

Various spindles are available

of machining applications.

racy and bearing life.

• Wide span column with the best force flow route ensures the machine rigidity. • Through finite element analysis (FEA), the static, mold and optimization analyses of structure were processed for ensuring high dynamic rigidity and stability.

· For ensuring the motor's performance, direct-drive spindle with 12,000 rpm is equipped as standard (15,000 rpm is optional).

Tongtai self-made built-in spindle (optional) • Maximum spindle speed 20,000rpm, which allows the machine to expand the range

· Oil-air lubricated bearings and the floating sleeve on rear-end bearing are able to reduce thermal generation and avoid thermal expansion that affects machining accu-





High accuracy

Machining examples


















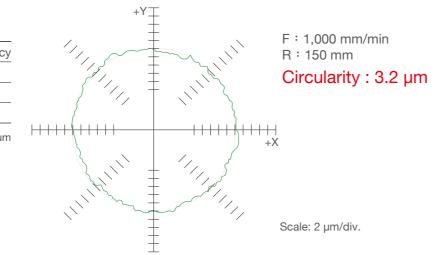
Three axes accuracy


Test standard : VDI3441

	Positioning accuracy	Repeatability accuracy
X axis	4.59	3.79
Y axis	3.42	2.64
Z axis	4.78	3.76

Unit : µm

X-Y Ball-bar test







NAK80 (HRC 40°)
120×120×80 mm
R 0.2 mm
20,000 rpm
1,000 mm/min
9.8 hr

Crankshaft mold		
Materials	SKDII (HRC 60°)	
Size	80×50×30 mm	
Tools	R1.5 mm	
Spindle speed	13,000 rpm	
Cutting feedrate	2,200 mm/min	
Machining time	70 min	



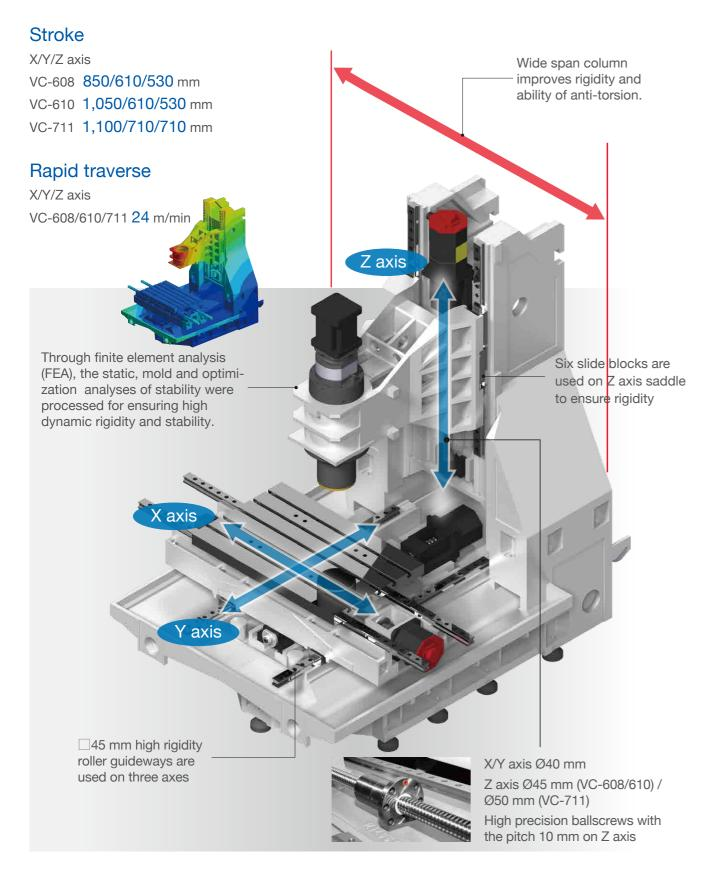
Thin wall machining		
Materials	A6061	
Size	100×100×70 mm	
Tools	R1.0 mm	
Spindle speed	10,000 rpm	
Cutting feedrate	1,000 mm/min	

Depth : 2 µm

Micromachining	
Materials	A6061
Size	150×80×70
Tools	R1.0 mm
Spindle speed	14,000 rpm
Cutting feedrate	1,000 mm/min

Basic structure





Spindle

Specification	Max. speed	Horsepower	Torque
12,000rpm direct-drive	10.000		70/40 No.
spindle (standard)	12,000 rpm	11/7.5 kW	70/48 Nm
15,000rpm direct-drive			
spindle (optional)	15,000 rpm	15/11/7.5 kW	95/70/48 Nm
Built-in spindle		10/00 1111	00/00 11
(optional)	20,000 rpm	40/30 kW	38/29 Nm

- The spindle of VC series is equipped with oil-air lubricated bearings and oil-cooling cartridge, it constrains the thermal generation and reduces the thermal expansion in the spindle.
- · Floatiug sleeve on rear-end bearing is used in 20,000 rpm built-in spindle, that is avoids the preload variation of bearing induced by thermal expansion that affects bearing life.
- BBT dual-contact tool bolder is equipped to enhance the stability and machining quality.

ATC

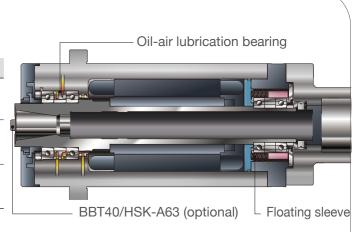
The cam-type tool changer has higher accuracy and lower noise. In addition, the stable tool clamping can ensure spindle accuracy and expand bearing life.

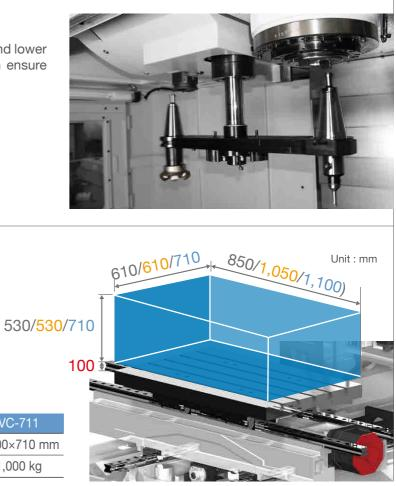
Tool capacity 24 tools

30 tools (optional)

Working area

Specifications	VC-608	VC-610	VC-711
Table size	950×600 mm	1,100×650 mm	1,200×710 mn
Max. load	500) kg	1,000 kg
	•		•

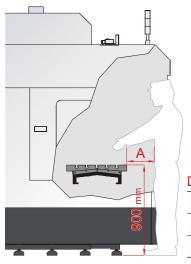




Operation

Accessibility

Suitable table height and reasonable distance between table and operator provide an excellent machining experience during operation.



Distance A	
VC-608	245 mm
VC-610	270 mm
VC-711	300 mm


Swivel-type operation panel

The operation panel is able to swivel from 0 to 90 degrees, which improves visibility during operation.



Door opening width

The wide door opening makes machine operation and loading/unloading more convenient.



Distance B

VC-608	950 mm
VC-610	1,100 mm
VC-711	1,200 mm

Spacious working zone facilitates operation of overhead travelling crane.

High resolution control

Equipped with Mitsubishi M720-VS series controller, which supports high speed and high accuracy control, combined with high rigidity and high stability machine structure, MDV-608/611 shows outstanding performance in high speed contouring.

- · Supports high-class, high speed, and high accuracy control
- Super Smooth Surface controlling function

High-speed & High accuracy control mode I/II

Utilizing our block look ahead from the commanded paths, unnecessary

deceleration is reduced even when fine steps exist; thereby, realizing smooth surfaces. Machining time can be shorter then conventional svstem.

High speed & high accuracy control model I : G05.1Q1 High speed & high accuracy control model II : G05P10000

SPLINE Interpolation

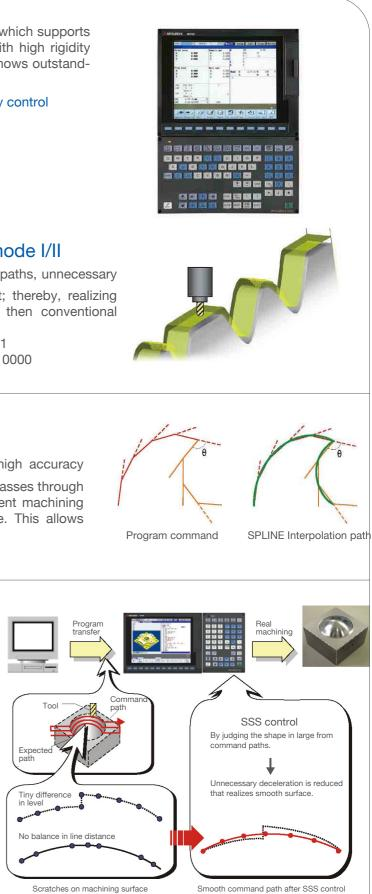
This function can commanded in high speed and high accuracy

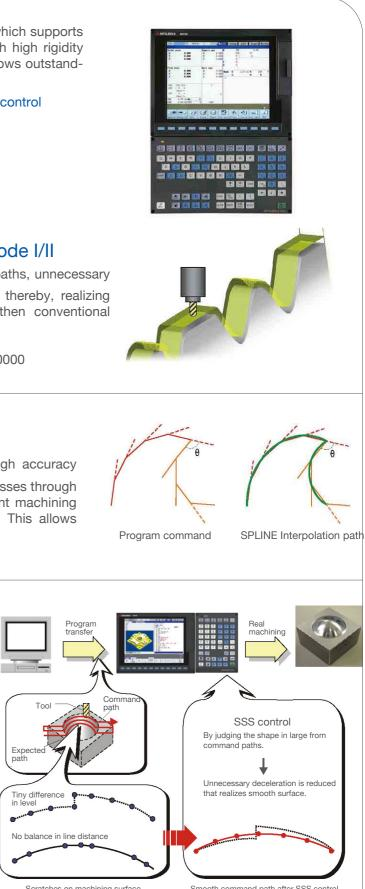
mode II to automatically generate a spline curve that passes through a sequence of points commanded by the fine segment machining program, and interpolates the path along this curve. This allows highly accuracy machining at a high speed.

SSS Control

SSS control (Super Smooth Surface) ensures high machining stability and quality with virtual no effects resulting from cutting shape or speed; that is suitable for high precisiom mold machining.

Optimum speed control is always performed even with the program with error, resulting smooth surface in short time.

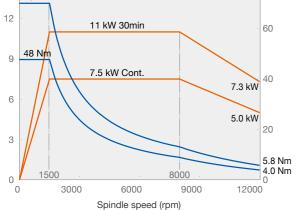




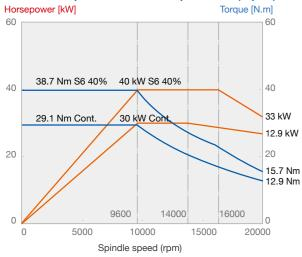
Spindle output and torque chart · Machine dimensions

Specification · Standard/Optional accessories

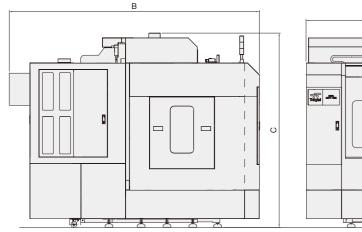
12,000 rpm Direct-drive spindle (std.) Horsepower [kW] Torque [N.m] 15 70 Nm

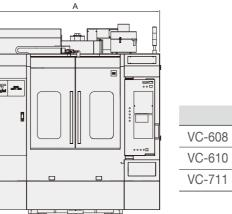


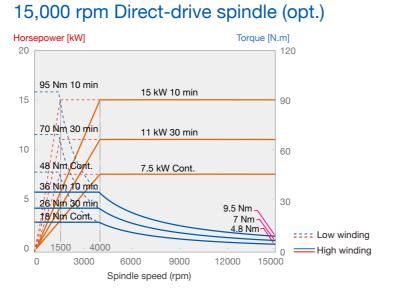
20,000 rpm Built-in spindle (opt.)



Machine dimensions







В

3,190

3,190

3,400

А

2,150

2,800

2,800

С

2,478

2,478

2,730

Unit : mm

Specification

Item	Specification	Unit	VC-60
Table	Table size (L×W)	mm	950×60
	Max.loading capacity	kg	
	Table height from floor	mm	
	T-slot (size×No.)	mm	
Spindle	Spindle taper		
	Spindle speed	rpm	direct-drive sp
Stroke	X/Y/Z axis stroke	mm	850/610/
	Spindle nose to table	mm	100~63
Feed	X/Y/Z axis rapid traverse	m/min	
	Cutting feedrate	mm/min	
ATC	Tool shank		
	Tool capacity	рс	
	Max. tool diameter	mm	
	Max. tool diameter (w/o adjacent tool)	mm	
	Max. tool length	mm	
	Max. tool weight	kg	
Motor	Spindle motor	kW	
	X/Y/Z servo motor	kW	
	Coolant motor	kW	
	Controller		
Machine size	Width×Depth×Height	mm	2,150×3,190
	Weight	kg	7,000

specifications may be changed without prior notice

Standard/Ontional accessories

Standard/Optiona		Standard	Optional
Tool shank	BBT-40	•	
	HSK-A63		0
Coolant through spindle pump	20 bar		0
	35 bar		0
	70 bar		0
Cooling system	Spindle cooling system	•	
	Hydraulic temperature control system		0
	Coolant temperature control system		0
	Air conditioner for electrical cabinet		0
Chip conveyor	Two chip augers	•	
	Scraper type conveyor		0
	Magnetic scraper type conveyor		0
	Hinge type conveyor		0
	Bed flushing pump.		0
Lubrication system	General lubricant system	•	
-	LHL integrated lubrication system		0
Positioning accuracy control	Three axes linear scale 5µm resolution		0
	Three axes linear scale 3µm resolution		0
	Three axes magnetic scale with 5µm resolution		0
Tool measuring system	Tongtai made touch type broken tool detector		0
	Marposs Mida Laser 75P Tool breakage detector		0
4 th axis rotary table			0
Automatic door			0
Others	Renishaw OMP60/RMP60		0
	Machining air blow		0
	Minimum quantity lubrication (MQL)		0
	Air gun		0
	Coolant gun		0
	Oil skimmer		0
	Oil mist collector		0
Controller	Mitsubishi M720-VS	•	
	Mitsubishi M730-VW		0
	FANUC 0i-MD		0
	FANUC 31i-MB		0
	SIEMENS 828D		0



08	VC-610	VC-711
00	1,100×650	1,200×710
	500	
	900	
	18×5	
	7/24 Taper No.40	
pindle12,00	0 (opt. direct-drive spindle15,000	[,] Built-in spindle 20,000)
/530	1,050/610/530	1,100/710/710
30	100~630	100~810
	24/24/24	
	1~10,000	
	BBT-40 (opt. HSK-A63)	
	24 (opt. 30)	
	Ø95	
	Ø180	
	300	
	7	
	7.5/11(opt. 15/11/7.5, 40/30)	
	2/2/3	
	0.55	
N	1itsubishi M720-VS (opt. Fanuc 31	i)
0×2,478	2,800×3,190×2,478	2,800×3,400×2,730
0	8,000	9,000